



MELAMINE

Kitchen cupboard doors and panels often cover the largest surface in your kitchen. To give your kitchen distinctive character, our Melamine range offers an extensive variety of colour and decorative finish options, including Texture, Matt, Ashgrain, Finegrain, Sheen and the new Woodmatt range.

Add interest and style by mixing options from polytec's colour palette with Melamine surface finishes.

Melamine doors and panels are designed to complement **polytec**'s product range including new Benchtops & laminate colours. Edging options include a 1mm Square Edge, Bevel Edge, and the Aluminium Finger Pull door range. A minimalist handle design, these doors create modern aesthetics with clean flowing, architectural lines.

polytec's Melamine doors and panels deliver a quality appearance while retaining the practicality essential for the kitchen environment. Melamine doors and panels are durable, hygienic and made from low maintenance materials. Cleaning is generally as simple as wiping down the surface with warm, soapy water.

polytec makes it easy to continue your style throughout your home. Melamine doors and panels can be used in other joinery applications, from TV cabinets to bathroom vanities. Our range will complement and enhance any interior décor and allow the look you choose to flow from one room to another.

The new Woodmatt finish from **polytec** offers a subtle woodgrain embossing with an overall matt surface to look and feel like a true veneer, setting a benchmark in Australian made door and panel manufacturing.

polytec are market leaders in the manufacture of glossy surfaces. Our Sheen range combines a smooth stunning finish with a medium level of gloss and an affordable price tag.

Choose the Matt finish for a fine textured surface or the Texture finish to achieve a traditional medium textured surface. Mix and match your favourities to introduce modern colours with unique finishes to your kitchen design.

polytec Melamine doors and panels are Australian made and come with a 7 year warranty, giving you peace of mind.



MELAMINE Woodmatt range available in LAMINATE **polytec** swatches and samples represent a small area of the overall colour structure.
To view the large colour sample, visit www.polytec.com.au.







10

Nickel ___

Cavia Lini 💶

Canterbury Grey M, S Char Oak

Oyster Grey NEW I M

Aluminium 💶

Stone Grey M, S Smoke Shimmer M

Truffle Lini






polytec swatches and samples represent a small area of the overall colour structure.

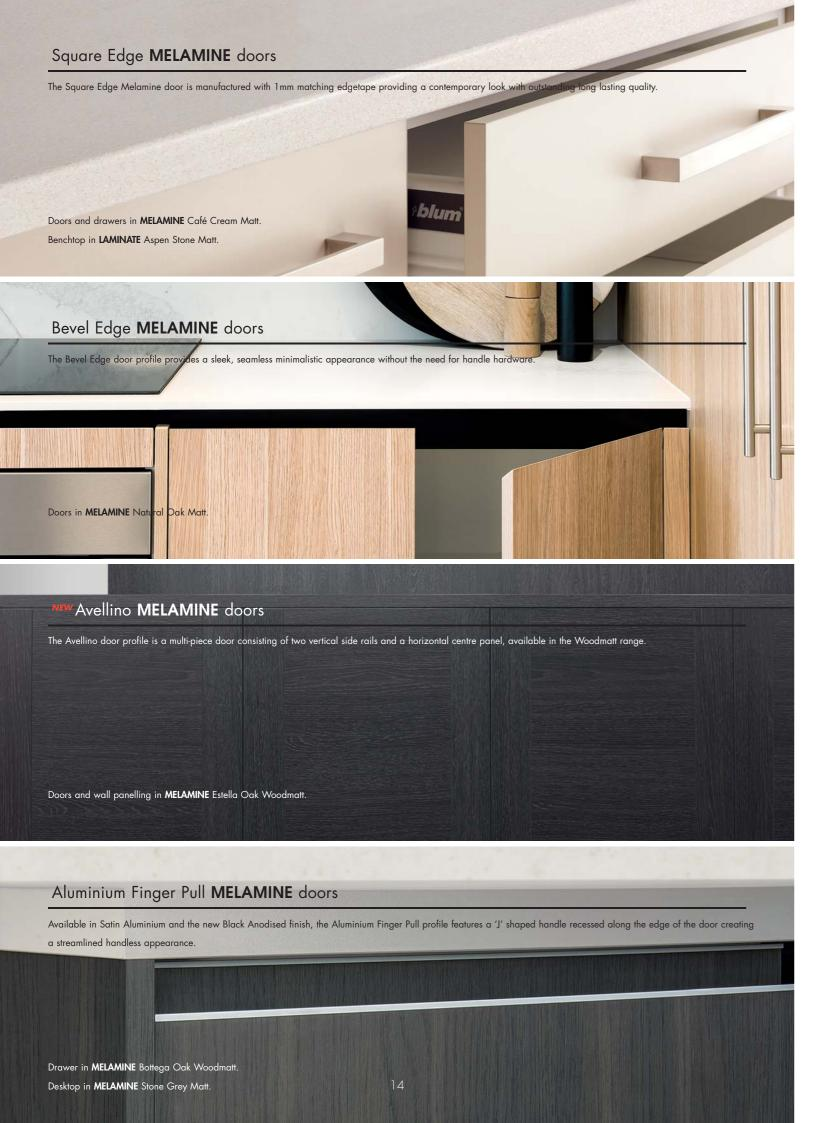
 $\label{parker} \mbox{Darker colours will show superficial wear and tear more readily than lighter coloured surfaces}$












MELAMINE Ashgrain range

Dawers in MELAMINE Truffle Lini Finegrain.

MELAMINE Finegrain range









同

GREEN

polytec is committed to an eco-friendly and sustainable environment. It is an intrinsic part of the way we do business daily. Our decisions are made so that they have minimum negative impact on the environment.





We manage waste responsibly through numerous recycling programs including aluminium and metals, used oils and timber waste is recycled back into energy. We subscribe to local government environmental initiatives and voluntary audits as well as our own internal Energy and Carbon Management Policy (ECM), which aligns with the Australian Government's Energy Efficiency Opportunities (EEO) program.



polytec doors and benchtops are Australian Made & Owned.

CARE

polytec do not recommend the use of Melamine products in a sliding or non-fixed application (hinged) unless the use of a mechanical stabilising system is fitted.

Your Melamine doors and panels are made from a Moisture Resistant Medium Density Fibreboard (MR MDF), but as with many wood based panels, they are not waterproof. Care should be taken to wipe up spills immediately, ensuring the doors are not exposed to high or continuous levels of moisture, steam and humidity.

Melamine doors and panels should be cleaned by wiping down with a white damp soft cloth and warm soapy water. For more stubborn stains use a mild household cleaning spray. Always ensure you refer to the recommendations provided by the manufacturer of the cleaning product before use.

By following these simple steps you should retain a beautiful kitchen surface for many years.

Visit www.polytec.com.au for specific care and cleaning information. Darker colours will show superficial wear and tear more readily than lighter coloured surfaces and require more care and maintenance.

The colours and details shown in this brochure are to the highest standards in printing. However, they should only be used as an indication of actual product colour. To order your free colour sample visit www.polytec.com.au. polytec swatches and samples represent a small area of the overall colour structure, to view the large colour sample, visit www.polytec.com.au

The use of our current colour samples gives the colour and finish that a customer would expect to receive. polytec does not guarantee exact colour matches across product ranges due to colour variation in each product group.

OUTSIDE COVER: Doors, drawers, panels and shelving in **MELAMINE** Empire Oak Woodmatt.

INSIDE COVER: Shelving in MELAMINE Black Wenge Matt.